





# Bordesley Green Primary School



We care, we create, we champion. Individually we succeed, together we excel.











# Bordesley Green Primary School





# Head Teacher – Karl Holmes Deputy Head – Lorna Burges













# Bordesley Green Primary School

Claire Denton - Assistant Head Teacher Foundation Stage & Year 1













# Your Child's Team







Miss Dunn



Miss Mcleod **Blue Class** 



Mrs Hughes **Blue Class** 

















We want to support you as parents too. We recognise that some families have faced many added challenges due to the pandemic. Thank you for supporting your children in the best way that you can with home learning-the children have benefitted from this greatly. If you would like to talk someone about any worries you may have, or need more information on services that can support you in these difficult times, please see our Parent Ambassador, or email:

thehub@bordsgrn.bham.sch.uk













# The Recovery Curriculum



We recognise that all our children will have had very different experiences during the time of lockdown and with the ongoing pandemic and we have carefully thought through how we can support all children on their return to school, both emotionally and with their learning.













# Recovery Curriculum

In order to help the recovery process at Bordesley Green Primary, we will have a clear focus on the following areas:



**Managing Feelings and Emotions** 

**Engagement with Learning** 

**Identifying and Addressing Gaps in Learning** 

Wellbeing













## Our School Values



Resilience

**Empathy** 

Self-control Perseverance

Equality
Courage
Teamwork

**RESPECT** 

has shown our school values in their good behaviour will be picked each week to receive an

award from Mr Holmes

One child per class who







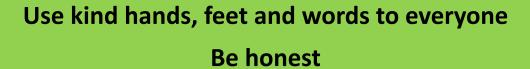






All children have the right to develop their potential and be safe and so must take on the responsibility of following our school rules.

We will:





Listen carefully and follow instructions

Work hard and help others to work hard too

**Demonstrate self-control** 

Show empathy towards others











# Our Positive Behaviour System

In keeping with our school motto, "Being Great Produces Stars", children are rewarded with stars for following the school rules and for demonstrating positive learning behaviour in school.

In every classroom, we have a "Good to be Green" display, on which every child has a card and an aim to keep it showing "Good to be Green" at all times. This represents meeting behaviour expectations. At the end of each week, 5 stars are awarded to every child who has maintained this green through the week.











Warning Card







## Consequences



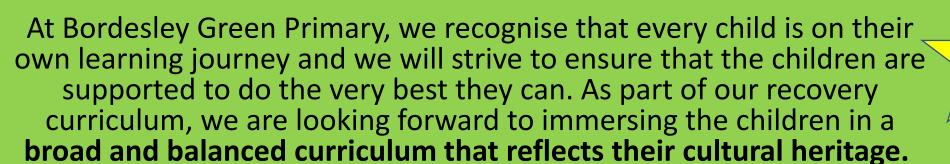
- 1. A <u>verbal reminder</u> of appropriate behaviour is given.
- 2. A <u>blue card</u> is given: children will miss 5 minutes of their playtime.
- 3. A <u>yellow card</u> is given: children spend 15 minutes in Time Out. (Children can work towards moving back to a green card from both a yellow and blue, by improving their behaviour choices and hence earn back their breaktime.)
  - 4. Children can move onto a <u>red card</u> if their behaviour does not improve. A red card may be given straight away for the following incidents: violent behaviour, stealing, bullying, racism, deliberately damaging school property and equipment and persistent refusal to follow instructions given by an adult.
    - 5. A red card will result in children missing 30 minutes of their lunch time in Time Out.
- 6. Parents will be spoken to by the class teacher regarding their child's behaviour after their first red card.
- 7. Further red cards will lead to more formal meetings between parents and class teacher, followed by members of the Leadership Team meeting with parents. By the fourth red card, children are put on a behaviour report card with the Headteacher.











We will continue to deliver creative, engaging topics so that the learning is fun and purposeful. We will also weave relevant English or Maths objectives.











Autumn 1 – Autumn (Autumn leaves song) Autumn 2- Light & Dark (In the dark dark house)

Spring 1- Magical Stories (The Gruffalo)

Spring 2 – Traditional Tales (The gingerbread man & Three Billy Goats Gruff)

Summer 1- Food (Handas Surprise)

Summer 2- On the Farm (The little Red Hen)













#### **Our Vision**







\*All children will have equal access to an English curriculum that is challenging, exciting and personalised

\*Children will be exposed to literature that represents who they are and allows them to establish their identity and cultural heritage





















Reading is the foundation to all other learning. We now have an exciting new reading system in school called Reading Eggs. Your child will receive an individual log-in for this and will be able to use this at home. This programme will enable your child to access a huge online library as well as be set specific tasks that are tailored to their age and stage by their teacher. The more your child completes in the programme, the more rewards they will receive.



Ensuring that your child is reading every day is a fantastic way to support their education













### Writing

- Use phonics knowledge to write words in ways that match there spoken sounds.
  - Write some common irregular words.
  - Write simple sentences that can be read by themselves and others.
  - Some words spelt correctly and others spelt phonetically plausible.

### Reading

- Read and understand simple sentences
- Use phonics knowledge to decode regular words
  - Read some common irregular words
- Demonstrate an understanding of what they have read to others







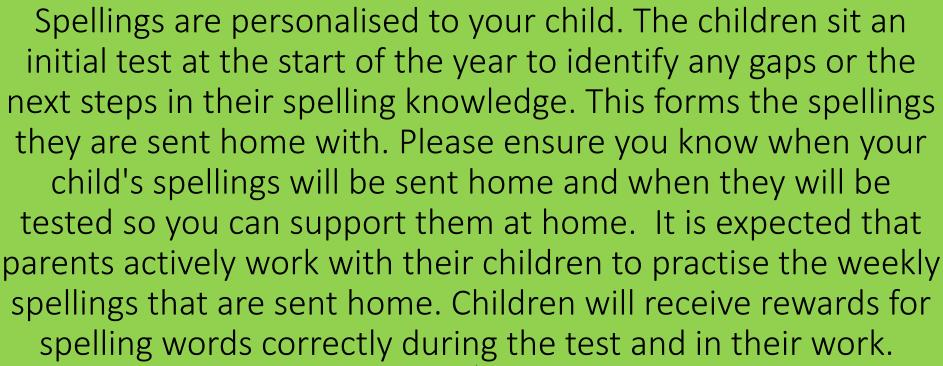








# Spelling










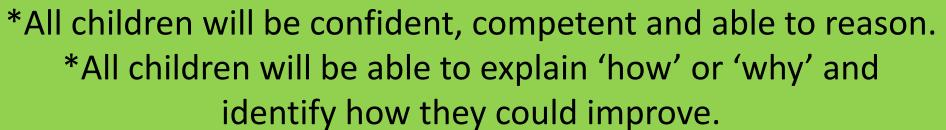






#### **Our Vision**

\*All children will reach their individual mathematical potential.




\*All teaching staff will teach competently and confidently, with secure mathematical and pedagogical knowledge, in order to maximise progress and attainment.













Maths is taught in a cycle. The same topics are covered at different points through each year, with children building gradually within each topic and also increasingly seeing how the different topics link together.




One of the key things we encourage, to help children with their maths, is to learn key facts. This includes facts like number bonds and times tables. If they "know" these without having to think about them, they can then focus their thinking power on more complicated problems and explain 'how' and 'why' (reasoning and problem solving). For this reason, we really value your support practising these facts at home.















- Recognise numbers 1-20
  - Order Numbers 1-20
- Match numerals to quantities (1-20)
- Say one more than and one less than a given number
  - Add and subtract two single digit numbers
- Use everyday language to talk about size, weight, capacity, position, distance, time and money
- Recognise 2D & 3D shapes and use mathematical language to describe there characteristics.













#### Tests and Assessments

Teachers assess children all the time. Listening to their answers, observing them in lessons and marking their independent work all gives us valuable information about the things they can do and what they need to work on next.



However, we do also use more formal testing at times to help build this picture of their achievement:

- At the end of Year 1 (June), children sit the Phonics Check
- In Year 2 and Year 6, children complete statutory national assessments in English and Maths during May
  - In June, Year 4 will complete a statutory times tables test

We also use in-school tests at other times in the year for all other year groups to give us an understanding of what children can do independently based on the prior few months of learning.









Reception – Red , Blue & Yellow

Subject	Day Given Out	Length of Time to Complete	Day to Return
Home work Packs Including – Sound mats, tin words, reading books, number mats	Friday	1 Week	Friday
Reading Eggs	On going		

Reception homework packs will be given to children shortly, children should read for 5 minuets every night and practise there tin words for 5 minuets a night too. Numbers and sounds can be practised a couple of times a week.












Useful Websites



## Working in Partnership-Our Website









## Key Days in Red Class



Spelling Test – Friday ( when children start spellings in Spring term)

PE Day - Thursday













### Key Days in Blue Class



Spelling Test – Friday ( when children start spellings in Spring term)

PE Day - Friday













## Key Days in Yellow Class



Spelling Test – Friday ( when children start spellings in Spring term)

PE Day - Thursday





